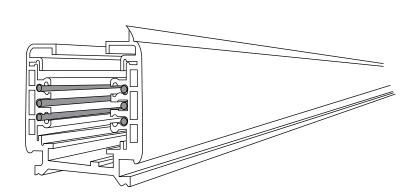


Restore power once installation has been completed.

3 Circuit Track TRA3C-DALI Standard Track Installation Guide







3 Circuit Track TRA3C-DALI-TRA

For warranty information, please visit

trendlighting.com.au/warranty

Important Safety Information

Please read these installation instructions carefully before installing this luminaire.

- This product must be installed by a licensed electrician in accordance with AS/NZS 3000 and local regulations.
- Isolate the mains power supply prior to installation.
- Only reconnect mains power after installation is completed.
- No part of the luminaire should be altered or modified.
- This product is not user serviceable.

Installation Notes





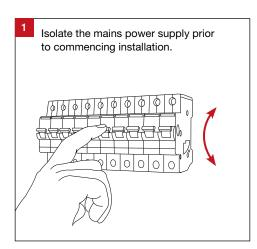


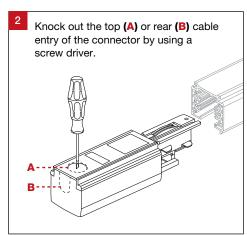


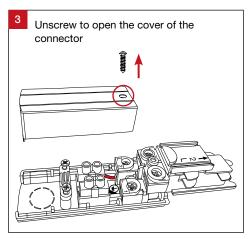


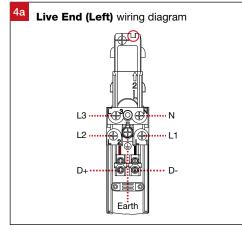
Product Code	Dimensions	Maximum Length
TRA3C-DALI-TRA-W *	33 (W) x 35 (H) mm	3000 mm
TRA3C-DALI-TRA-B *	33 (W) x 35 (H) mm	3000 mm
TRA3C-DALI-TRA-S *	33 (W) x 35 (H) mm	3000 mm

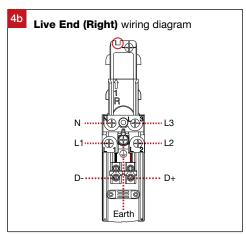
* TRA3C-DALI-TRA is available in White (W), Black (B) and Silver (S) trim colour options.

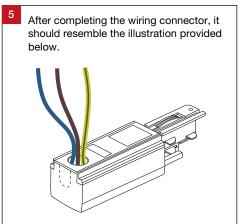


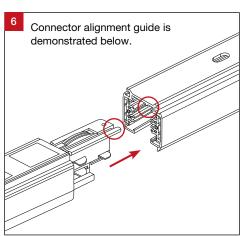


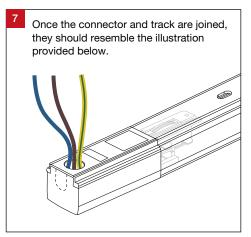












Trend Lighting Co. Pty Ltd

trendlighting.com.au