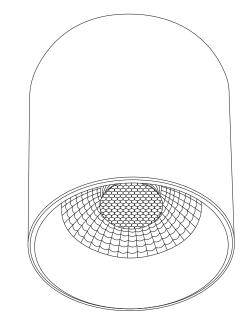


V2-20.07.2023 Product designs and technical data may be subject to change

# **Candela CAN7 Surface Mounted Tricolour LED Downlight**

Installation Guide



Trend For Trade



Scan to explore CAN7 online



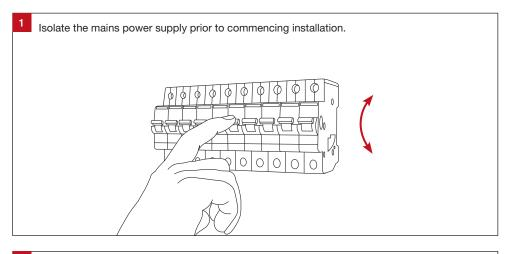
#### For warranty information, please visit

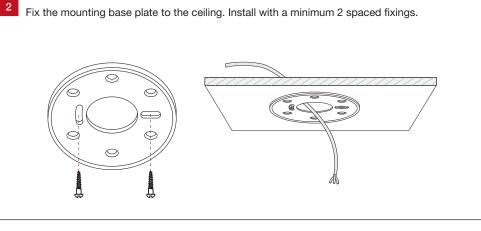
trendlighting.com.au/warranty

#### **Important Safety Information**

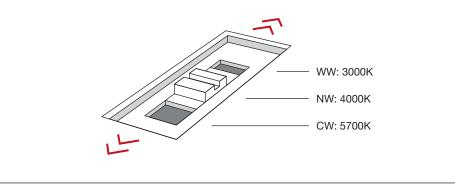
Please read these installation instructions carefully before installing this luminaire.

- This product must be installed by a licensed electrician in accordance with AS/NZS 3000 and local regulations.
- Isolate the mains power supply prior to installation.
- Only adjust the CCT switch when luminaire is powered off.
- Only reconnect mains power after installation is completed.
- No part of the luminaire should be altered or modified.
- This product is not user serviceable.





<sup>3</sup> Only adjust CCT switch (located inside rear of luminaire) when luminaire is powered off. CCT switch illustration is shown below.



### Installation Notes



		Dimensions
White Trim Black Insert	Black Trim Black Insert	
CAN7-TRI-W-BI-LT *	CAN7-TRI-B-BI-LT *	Ø95 x 110 (H) mm
-		

## Mounting Base Plate

