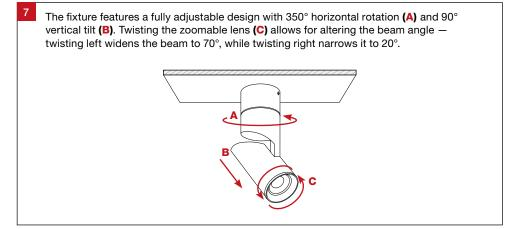
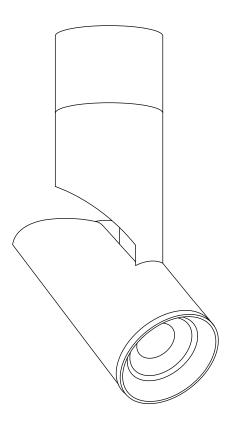
Tighten the screws to secure the luminaire's body to the mounting bracket on the ceiling.

Restore power once installation has been completed.



Surface XSF25 LED Downlight

Installation Guide







Surface XSF25

trendlighting.com.au

For warranty information, please visit

trendlighting.com.au/warranty

Important Safety Information

Please read these installation instructions carefully before installing this luminaire.

- This product must be installed by a licensed electrician in accordance with AS/NZS 3000 and local regulations.
- Isolate the mains power supply prior to installation.
- Only reconnect mains power after installation is completed.
- No part of the luminaire should be altered or modified.
- This product is not user serviceable.

General Information



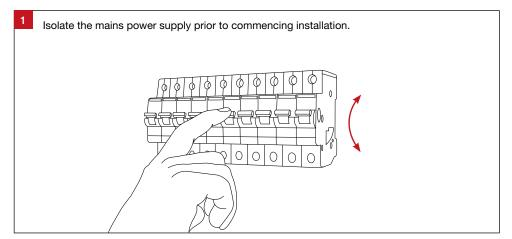


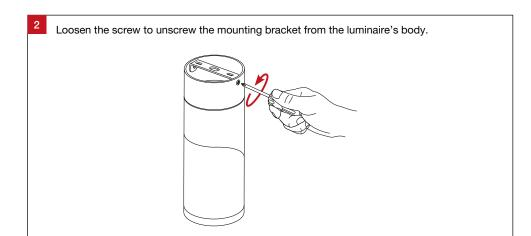


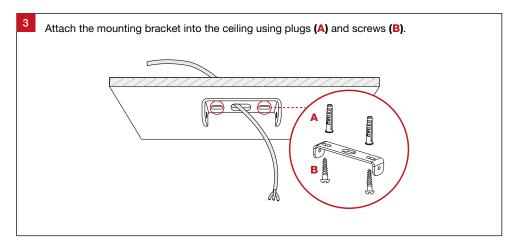


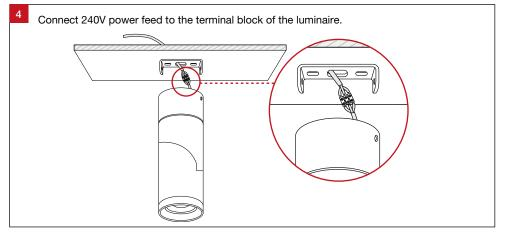


Product Code	Dimensions	
XSF25	Ø76 mm x 214 (H) mm	









Surface XSF25 Installation Guide Trend Lighting Co. Pty Ltd trendlighting.com.au