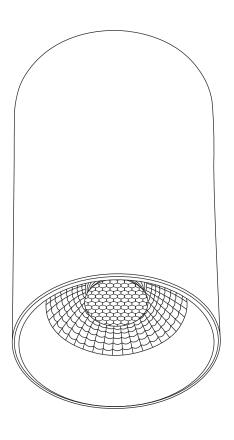




V2-20.07.2023 Product designs and technical data may be subject to change

Candela CAN12 Surface Mounted Tricolour LED Downlight

Installation Guide







Scan to explore CAN12 online

For warranty information, please visit

trendlighting.com.au/warranty

Important Safety Information

Please read these installation instructions carefully before installing this luminaire.

- This product must be installed by a licensed electrician in accordance with AS/NZS 3000 and local regulations.
- Isolate the mains power supply prior to installation.
- Only adjust the CCT switch when luminaire is powered off.
- Only reconnect mains power after installation is completed.
- No part of the luminaire should be altered or modified.
- This product is not user serviceable.

Installation Notes





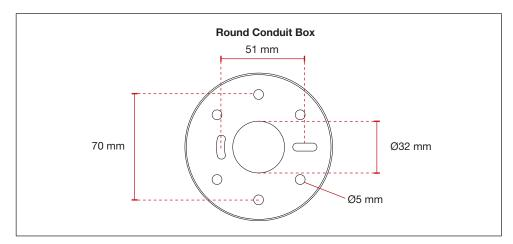


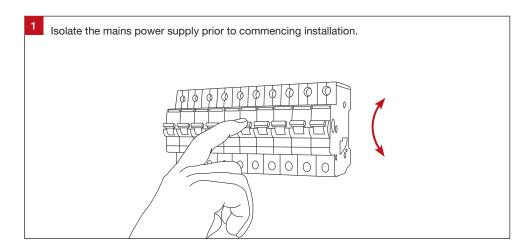


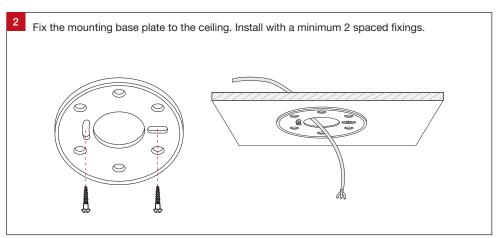


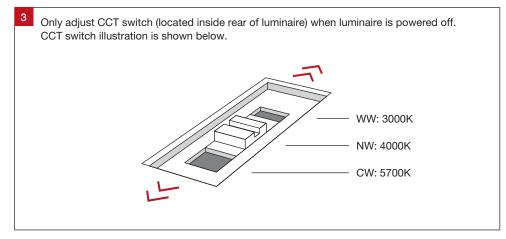
CAN12-TRI-W-WI-LT	CAN12-TRI-W-BI-LT *	CAN12-TRI-B-BI-LT *	Ø 95 x 150 (H) mm	
White Trim White Insert	White Trim Black Insert	Black Trim Black Insert		

Mounting Base Plate









Trend For Trade, Made For Trade,

trendlighting.com.au/series/trade