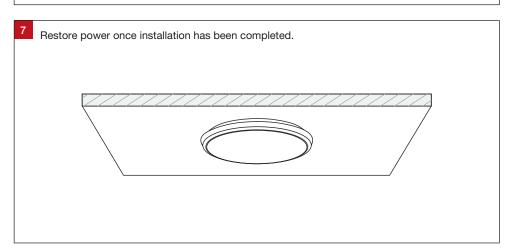
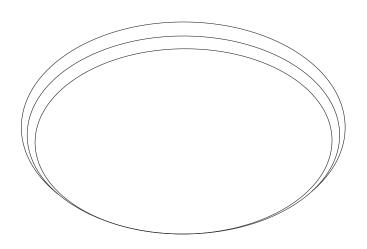


Secure luminaire with grub screws to mounting bracket.



Luna ST30 IK10 Rated Surface Mounted Tricolour LED Oyster

Installation Guide







Scan to explore ST30 online

For warranty information, please visit

trendlighting.com.au/warranty

Important Safety Information

Please read these installation instructions carefully before installing this luminaire.

- This product must be installed by a licensed electrician in accordance with AS/NZS 3000 and local regulations.
- Isolate the mains power supply prior to installation.
- Only adjust the CCT switch when luminaire is powered off.
- Only reconnect mains power after installation is completed.
- No part of the luminaire should be altered or modified.
- This product is not user serviceable.

Installation Notes









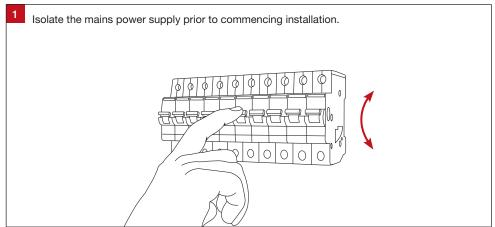




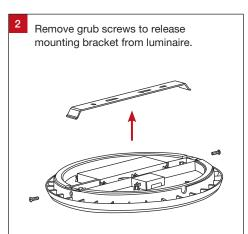
Product Code Dimensions

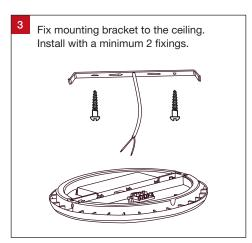
| ST30-TRI-W-LT (White) | Ø400 x 52 (H) mm | |
|-----------------------|------------------|--|
| ST30-TRI-B-LT (Black) | Ø400 x 52 (H) mm | |

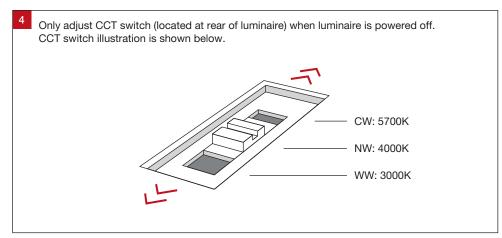
ST30 available in White (W) and Black (B) trim colour.

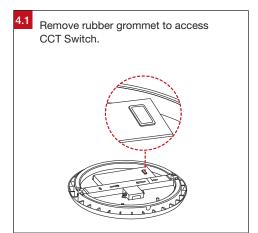


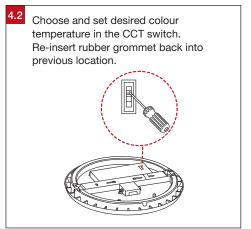












Trend For Trade. Made For Trade.

trendlighting.com.au/series/trade