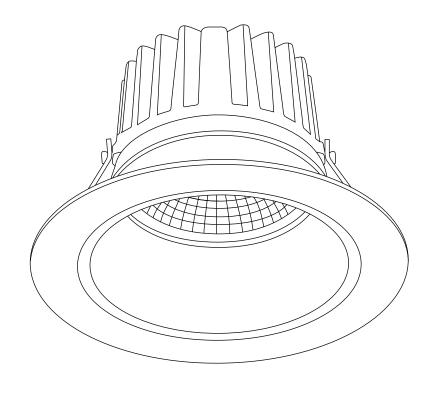


Restore power once installation has been completed.

Maxiled XLC25 Recessed Downlight

Installation Guide







Maxiled XLC25

trendlighting.com.au

For warranty information, please visit

trendlighting.com.au/warranty

Important Safety Information

Please read these installation instructions carefully before installing this luminaire.

- This product must be installed by a licensed electrician in accordance with AS/NZS 3000 and local regulations.
- Isolate the mains power supply prior to installation.
- Only reconnect mains power after installation is completed.
- No part of the luminaire should be altered or modified.
- This product is not user serviceable.

Approvals

The RCM marking of this product applies to AS/NZS 4417.1 "Regulatory compliance mark (RCM) for electrical and electronic equipment". This product is designed to conform to AS/NZS 60598 "Luminaires, general requirements and tests".







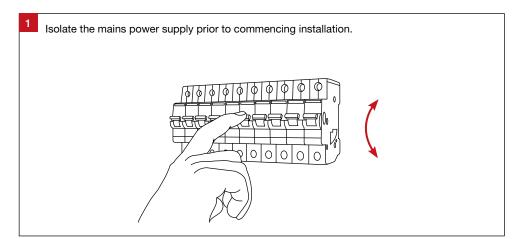


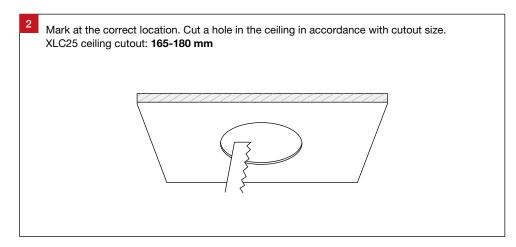


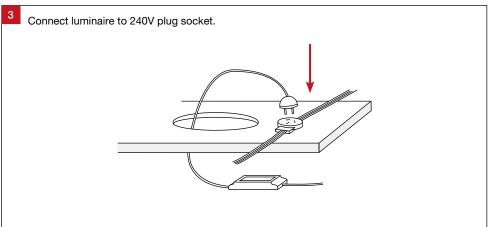


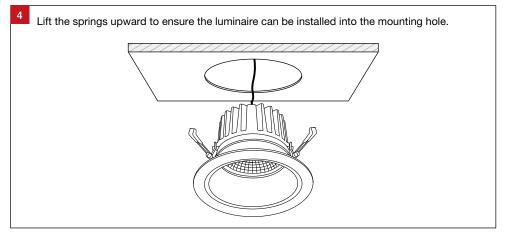












Maxiled XLC25 Installation Guide Trend Lighting Co. Pty Ltd trendlighting.com.au